Ohio tax reform: Year 2 in review

Lowering the burden for families and businesses. Raising the standard of living for all Ohioans.

			000
		0	0000
000000000			0000
00000000000		00000	
00000000000			
0000000000	00000	00000	0000
00000000000			
000000000000000000000000000000000000000			
00000000000			
00000000000			
00000000000			
00000000000			
00000000000			
00000000000			
00000000000			
0000000000			0
00000000000			
000000000000000000000000000000000000000			
00000000			
0000000	000000		
		,	
	000		





A message from Ohio Business Roundtable Chairman Michael G. Morris

Three years ago, Ohio's business and elected leaders joined hands to collaborate on the most sweeping tax reform in our state's history. The vision was simple but compelling — overhaul the tax code so Ohio companies could become more competitive globally, invest more in our state and, thereby, fuel our economic growth.

In the second year of a five-year rollout, it is rewarding to see accelerating business investment and an ever strengthening spirit of accomplishment create job growth in Ohio. Indeed, for the second straight year, *Site Selection* magazine has awarded Ohio the Governor's Cup for the most new and expanded large-scale capital projects — beating out Illinois, Tennessee, North Carolina and Texas for the top spot.

All evidence supports that Ohio's tax reform is working as planned. Elimination of taxes on capital investment, inventory, sales of goods and services to customers outside of Ohio, as well as corporate income and franchise taxes, combine to help make Ohio the ideal location to build a successful global business. In addition, reducing personal income tax by 21% helps Ohio citizens afford an even more fulfilling life.

In Ohio, collaboration between private and public sector leaders is the approach we take to continually improve our business climate and standard of living — leading to education reform, tort reform and then tax reform. And we are now collaborating to strengthen math and science education, further improve our higher education system and make college more affordable, while we also tackle one of the defining and most complex issues of our time — access, quality and cost of health care.

The Ohio Business Roundtable is proud to be a part of this collaboration, and we sincerely thank Governor Strickland, Lieutenant Governor Fisher, Senate President Harris, House Speaker Husted and their colleagues in the General Assembly for their leadership in navigating Ohio's ship of state across these turbulent economic waters.

We applaud these leaders for their continued bipartisan commitment to the tax reforms enacted three years ago. It is this commitment to working together that helps set Ohio apart from other states. It is a key reason why the CEOs of Ohio's major businesses who are our members are proud to call Ohio, "home."

As BRT Chairman, I have the privilege of reporting on the results and impact of work started by my predecessor chairs. The progress outlined in this brief booklet would not have been possible without the steady hand of John Barrett, who personally led our tax reform effort. I invite you to read about its success and encourage your renewed commitment to work together on behalf of the citizens of our great state.

30 June 2008

hickor G. Morech



The view from Ohio's leaders

Tax reform means capital investment, an improved business climate and a growing economy for Ohio

"Ohio has won the (Governor's) cup two years in a row. Not by opinion polls or historical databases, but rather by objective, tough-to-convince, hard-nosed business executives who don't like to make mistakes when it comes to large capital investments. These executives are seeing a fundamentally improved Ohio business climate. In 2005, Ohio enacted the most sweeping tax reform in 75 years; reform that made Ohio's new capital investment tax rates the lowest in the Midwest. These reforms are designed to make Ohio companies even more competitive in the global economy and will ensure that Ohio's economy continues to be robust and vibrant throughout the 21st century."

Governor Ted Strickland and Lieutenant Governor Lee Fisher Letter to the Editor of the *Wall Street Journal*, March 7, 2008

"We reformed our state tax code to reflect positive changes in the economy and to boost the state's ability to attract new companies and good-paying, high-tech jobs to Ohio. As we continue to implement these changes, employers throughout the nation are already taking notice of our state's more favorable tax climate, and we are becoming much more competitive in economic development. Through tax reform, we also provided for real tax relief to families, approving a 21 percent across-the-board income tax cut. This has allowed families to keep more of their hard-earned dollars and empowered them to spend it on their own priorities. In the years ahead, we must ensure this progress continues and that our tax reform plan is fully phased in."

Ohio Senate President Bill Harris

"The transformation and revitalization of Ohio's economy is vital to our success as a state. We laid the groundwork for that success with our historic tax reform package - providing Ohioans with a 21 percent across-the-board tax cut and moving to a lower rate, broader based tax for businesses, making Ohio a more attractive place for people to earn, invest, learn and live. Today, we are building on that foundation by investing even more in our most valued resource — our people. We have developed programs of educational excellence, invested in our children by focusing on the skill sets of tomorrow in science, technology, engineering and mathematics, and we are establishing partnerships with business to pair Ohio graduates with jobs right here in Ohio. Our investments today will help Ohioans gain the skills they need to compete tomorrow not just with those from Indiana, but those from Indonesia and India as well."

Ohio House Speaker Jon Husted

Making Ohio companies more competitive in the global economy

Ohio's private and public leadership collaborated to effect the most sweeping tax reforms in 75 years — modernizing the tax code, providing welcome tax relief for Ohio citizens and helping grow the economy. This tax reform helps Ohio companies provide an even stronger value proposition to the world's consumers by lowering operating costs and helps employees better achieve their personal aspirations by increasing their disposable income.

The net impact of the reform is that Ohio now offers companies the lowest new capital investment tax structure in the Midwest.

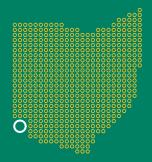
Unlike in other states, companies are no longer taxed for investing in capital improvements necessary to be competitive. Projects to modernize manufacturing lines and invest in machinery and equipment can now more easily move from the planning phase to execution.

The key to success in Ohio's tax reform is that it was designed around a set of principles agreed to by private and public sector leaders. The six guiding principles are:

- 1. Grow the talent base, which is a critical element in building businesses and growing the economy, by eliminating high tax burdens on individuals.
- 2. Foster new capital investment, especially in Ohio's globally renowned advanced manufacturing, advanced design and advanced materials industries.
- 3. Broaden the base to include all sectors of the economy and create a true risk sharing partnership between the public and private sectors.
- 4. Stimulate entrepreneurial and start-up activity, which is the bedrock of a growing economy.
- 5. Make the tax code fair, equitable and simple for taxpayers.
- 6. Enable the state to invest responsibly by providing a stable and sufficient revenue stream.

The net effect of the new tax code is to shift the burden away from taxing investment, profitability and wealth creation — toward taxing consumption. This strategy allows companies and individuals to invest in creating a stronger future.

What business leaders think

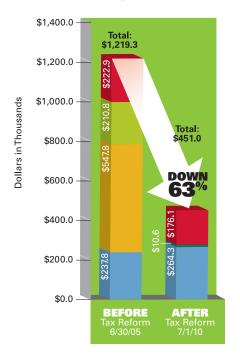


"With our wealth of riches and assets as a state, we can now say that Ohio also has one of the most businessfriendly tax codes in the country. Tax reform is now a reality in Ohio because the business community worked hard with our elected state leaders — not simply to level the competitive 'playing field' but to move Ohio to the head of the pack."

John Barrett
Immediate Past Chairman
Ohio Business
Roundtable

Chairman and CEO
Western & Southern
Financial Group
Cincinnati

The real world impact is a reduction of up to 63% in Ohio's tax burden.





Based on:

- A firm plans on investing \$32 million into a facility
 - Real Property = \$12 million
 - Tangible Personal Property = \$20 million
- Plans to hire 200 employees
 - Average wage of \$35,000 per year
- Total Expected Sales of \$50 million
- Expected Exports of 90%
- Net Income is \$5 million


Source: Ohio Department of Development, Office of Strategic Research

The Ohio tax reform made significant changes in almost all major state and local taxes. The positive impact will grow through the five-year phase-in period and reach maximum impact in 2010. Based upon computer forecasts, the following provides an overview of the projected impact of this reform:

- Provide a cumulative, five-year tax reduction of \$10.6 billion, compared to forecasts of the taxes that would otherwise have been collected based on the tax system in place in 2005.
- Eliminate Ohio's corporate profits and net worth taxes, a reduction of roughly \$1.6 billion (2010 figure) a year in business taxes; subsidiaries of banks and insurance companies will still pay the tax.
- Eliminate local property taxes on inventory, machinery and equipment, and furniture and fixtures for an annual savings of roughly \$1.6 billion in business taxes.
- Lower sales taxes by roughly \$770 million, compared to the sales tax rate that applied in 2005.
- Offset part of these revenue reductions through an increase in cigarette taxes
 and adoption of a low-rate, broad-based gross receipts tax on virtually all types
 of businesses. The cigarette tax increase will generate roughly \$398 million in
 2010. The gross receipts tax will generate roughly \$1.6 billion.

Specialized econometric models, built for the Ohio Business Roundtable by Ernst & Young, project that by 2010 the reforms will grow Ohio's economy by increasing gross state product by \$5.6 billion and personal income by \$3.6 billion. It also will inject an additional \$6.3 billion of new capital investment in Ohio's economy. There is every indication that we are well on our way to achieving this target as evidenced by the data reflected on page 15 in this booklet.

What business leaders think



"The new tax code creates a much more business- and investment-friendly climate in our state. I am especially delighted that the Greater Cleveland Partnership was able to partner with the Ohio Business Roundtable in this accomplishment."

Alexander M. Cutler Past Chairman Greater Cleveland Partnership

Chairman and CEO
Eaton Corporation
Cleveland

Tax reform at a glance

		TANGII	BLE PERSONAL PROPERTY (T	'PP) TAX		
TAX YEAR	COMMERCIAL ACTIVITY TAX	INVENTORY	MANUFACTURING MACHINERY & EQUIPMENT (M&E)	FURNITURE & FIXTURES	CORPORATION FRANCHISE TAX***	INDIVIDUAL INCOME TAX
2005	7/1 - 12/31 .06% 23% x .26%	23%**	Existing—25% * *	25%**	100% x tax liability	4.2% cut across all brackets from 2004 rates
2006	1/1 - 3/31 23% x .26% 4/1 - 12/31 40% x .26%	18.75%	New M&E: not taxable Existing—18.75%	18.75%	80% x tax liability	8.4% cut from 2004 rates
2007	1/1 - 3/31 40% x .26% 4/1 - 12/31 60% x .26%	12.5%	New M&E: not taxable Existing—12.5%	12.5%	60% x tax liability	12.6% cut from 2004 rates
2008	1/1 - 3/31 60% x .26% 4/1 - 12/31 80% x .26%	6.25%	New M&E: not taxable Existing—6.25%	6.25%	40% x tax liability	16.8% cut from 2004 rates
2009	1/1 - 3/31 80% x .26% 4/1 - 12/31 .26%	No tax	No tax	No tax	20% x tax liability	21% cut from 2004 rates
2010	.26%	No tax	No tax	No tax	No tax	21% cut from 2004 rates

Source: Ohio Department of Taxation

Here's how Ohio's new tax structure impacts the bottom line for companies

Bolster your productivity. Eliminate tax on machinery, equipment, furniture and fixtures.

Ohio's revised tax code eliminates tax on capital for new machinery and equipment, so you can invest in greater productivity with zero tax burden. Taxes on machinery and equipment placed in Ohio before January 1, 2005 will be reduced each year until the tax is eliminated in 2009. The tax on furniture and fixtures will also be reduced each year through 2008. Machinery and equipment placed in service after January 1, 2005 is exempt.

Maximize your profits. Eliminate corporate income and franchise taxes.

Taxing profits hurts your company and hampers growth opportunities. These taxes will be eliminated completely in Ohio by tax year 2010.

Boost your ROI. Eliminate tax on sales of goods and services to customers outside of Ohio.

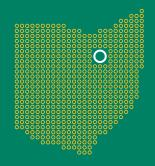
Only sales within the state are taxed at a flat rate of 0.0026, which translates to \$2.60 per \$1,000 of Ohio sales. You get a greater return on your investment dollar. Sales to or benefitting non-Ohio customers are completely exempt from the CAT.

Reward your entrepreneurial ventures. No tax on first \$1 million in annual gross receipts.

This provides attractive relief for small businesses, especially those that transact most or all of their business in Ohio. Helps new businesses get established and show a profit sooner.

*Gross receipts between \$0 and \$150,000 pay nothing, between \$150,001 and \$1,000,000 pay a \$150 fee.

What business leaders think



"Ohio's tax reform initiatives have simplified the tax system and improved both the state's business environment and the competitiveness of Ohio companies."

Tim Smucker
Chairman & Co-CEO
The J.M. Smucker
Company
Orrville

^{*}This chart is not a comprehensive summary of all tax changes. **Same as 2004 rates.

^{***}Certain companies, such as financial institutions, will continue to pay the full net worth tax.

Slash your operating costs. Eliminate tax on inventory.

Carrying inventory costs can be a heavy burden for your company, especially warehousing and distribution operations. Tax on inventory held in Ohio will be fully eliminated for inventory held after January 1, 2008.

Attract the best talent; shrink labor costs. Reduce personal income tax by 21%.

High personal income tax adversely affects your company's ability to attract and retain top-level managers and high-skilled workers. Lowering the state personal income tax makes Ohio a more attractive location for corporate executives to live and work.

Enjoy a level playing field. All businesses are taxed at the same low rate. No unfair advantages. No favored competitors.

Real world impact of tax reform on capital investor's decisions

In August 2006, the Ohio Business Development Coalition sponsored a telephone survey among executives that chose Ohio for capital investment. The purpose of the study was to better understand the role Ohio's new tax structure played in their capital investment decision. A total of 62 interviews were completed.

Demographics of responders

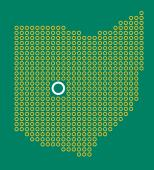
Characteristic	Data
Company Size in Annual Sales	43.5% < \$100M
	35.5% > \$100M
	20.1% refused to answer or didn't know
JobTitle	40.3% C-level executive
	59.7% other executive

Conclusion

C-level executives (CEO, CFO, COO, etc.) view Ohio's new tax structure as an important consideration in the capital investment decision.

- Among C-level executives, 60% indicated it was a "somewhat to very important" consideration in selecting Ohio for capital investment.
- 83.9% of total respondents rated elimination of property tax on investments in machinery and equipment as appealing.
- 82.3% of total respondents rated no business tax on products sold to customers outside Ohio as appealing.
- 56% felt positive enough about the tax reform that they indicated they'd be willing to provide positive endorsements of Ohio's business climate.

What business leaders think



"Success comes from teamwork, and Honda's partnership with Ohio has been rewarding for everyone involved.
We're already looking forward to the next 25 years."

Tsuneo Tanai
President & CEO
Honda of America
Manufacturing, Inc.
Marysville

Industry-specific examples of the impact of Ohio's tax reform

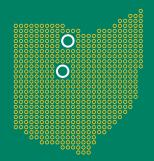
Ohio's new tax structure is designed to enable Ohio-based companies to be even more competitive in the global economy. The tax structure has been described as "profit friendly" and for good reason. For most industries, the new tax structure translates into a significant reduction in business tax liability. Working dollars that were previously expensed as taxes can now be redeployed to support capital investment and other company needs.

The specific impact of the new tax structure does vary by industry. The following pages share scenarios for a number of industries. The intent is simply to provide additional perspective for consideration. Capital investors can get a precise look at the impact of Ohio's new tax structure by requesting a customized analysis from the Office of Business Development at the Ohio Department of Development by calling 1-877-466-4551.

In the following cases, the tax structures for Michigan, Indiana, Illinois, Wisconsin and Minnesota reflect the tax law in place during calendar year 2007. When city data was required, the following city data was referenced — Monroe, Ohio; Springfield, Illinois; Indianapolis, Indiana; Eau Claire, Wisconsin; Rochester, Minnesota; and Ann Arbor, Michigan.



What business leaders think



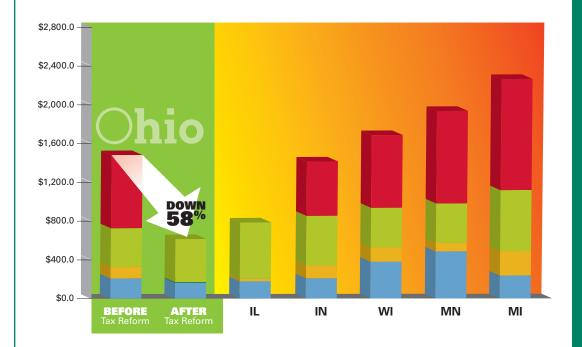
"The global appliance industry is extremely competitive, and the improved business climate in Ohio. including the 2005 tax reform made the state far more attractive to do business. The end result was our decision to expand our laundry operations and allow our almost 9,000 Ohio employees to do what they do best, make the world's most innovative and energy efficient home appliances."

Michael Todman
Whirlpool North
America President
Whirlpool Corporation
Clyde and Marion



Before application of incentives and abatements Focus on business tax liability


Dollars in thousands



	BEFORE Tax Reform	AFTER Tax Reform	IL	IN	WI	MN	MI
Summary Total	\$1,487.8	\$618.7	\$791.8	\$1,417.7	\$1,692.9	\$1,945.7	\$2,272.2
Of that total:							
Real Property Tax	402.9	447.7	582.7	509.2	413.6	485.3	632.7
Personal Property Tax	753.2	0.0	Exempt	556.0	749.2	882.9	1,146.1
Of that total:							
1) Market Value of Equipment	612.2	0.0	Exempt	556.0	749.2	882.9	1,146.1
2) Market Value of Furniture, etc.	0.0	0.0	Exempt	0.0	0.0	0.0	0.0
3) Market Value of Inventories	141.0	0.0	Exempt	Exempt	Exempt	Exempt	Exempt
State Corporate Income Tax	118.6	0.0	21.9	140.3	145.9	87.6	250.0
■ Business Privilege Taxes	0.0	2.8	n/a	n/a	n/a	n/a	n/a
Personal Tax Liability – State	213.1	168.3	187.2	212.2	384.2	489.8	243.4

Source: Ohio Department of Development, Policy, Research & Strategic Planning Office


What business leaders think



"Initially I was skeptical about tax reform — believing it would simply result in winners and losers. Now that the dust has cleared, it is quite evident to me that tax reform has been good for The Andersons, good for business and good for the people of Ohio."

Richard P. Anderson Chairman The Andersons Maumee

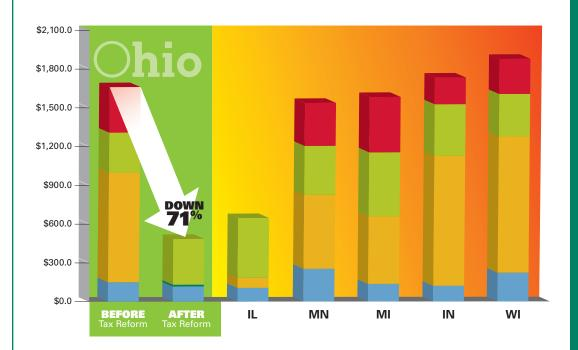
Ohio tax reform: Year 2 in review



Major State and Local Taxes: Ohio & Selected Locations

Before application of incentives and abatements Focus on business tax liability


Dollars in thousands



	BEFORE Tax Reform	AFTER Tax Reform	IL	MN	MI	IN	WI
Summary Total	\$1,662.4	\$489.2	\$649.3	\$1,542.4	\$1,587.4	\$1,739.8	\$1,883.5
Of that total:							
Real Property Tax	316.3	351.5	457.4	381.0	496.7	399.8	324.7
Personal Property Tax	348.7	0.0	Exempt	331.1	429.8	208.5	281.0
Of that total:							
1) Market Value of Equipment	220.0	0.0	Exempt	317.8	412.6	200.2	269.7
2) Market Value of Furniture, etc.	9.2	0.0	Exempt	13.2	17.2	8.3	11.2
3) Market Value of Inventories	119.5	0.0	Exempt	Exempt	Exempt	Exempt	Exempt
State Corporate Income Tax	844.7	0.0	82.4	573.0	518.7	1,007.4	1,047.7
■ Business Privilege Taxes	0.0	17.1	n/a	n/a	n/a	n/a	n/a
Personal Tax Liability – State	152.7	120.6	109.5	257.3	142.4	124.1	230.1

Source: Ohio Department of Development, Policy, Research & Strategic Planning Office

What business leaders think



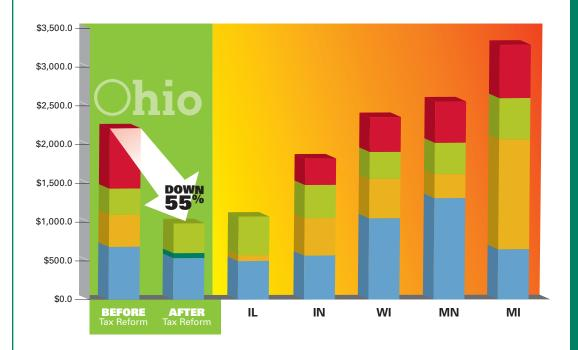
"Although Dover
Chemical has operations in several states,
we decided in 2005 to
invest approximately
\$12 million into a new
plant in Ohio. This
decision was due
in large part to the
improving tax climate."

Darren Schwede CFO Dover Chemical Corporation Dover



Before application of incentives and abatements Focus on business tax liability

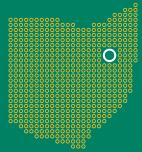
Dollars in thousands



	BEFORE Tax Reform	AFTER Tax Reform	IL	IN	WI	MN	MI
Summary Total	\$2,216.8	\$987.1	\$1,073.7	\$1,822.2	\$2,359.9	\$2,560.9	\$3,294.7
Of that total:							
Real Property Tax	342.5	380.6	495.3	432.9	351.6	412.5	537.8
Personal Property Tax	773.5	0.0	Exempt	333.6	449.5	529.7	687.6
Of that total:							
1) Market Value of Equipment	348.7	0.0	Exempt	316.9	427.1	503.3	653.3
2) Market Value of Furniture, etc.	18.4	0.0	Exempt	16.7	22.5	26.5	34.4
3) Market Value of Inventories	406.5	0.0	Exempt	Exempt	Exempt	Exempt	Exempt
State Corporate Income Tax	415.4	0.0	75.9	486.2	505.6	303.7	1,416.0
■ Business Privilege Taxes	0.0	65.2	n/a	n/a	n/a	n/a	n/a
Personal Tax Liability – State	685.4	541.4	502.5	569.5	1,053.1	1,314.9	653.3

Source: Ohio Department of Development, Policy, Research & Strategic Planning Office

What business leaders think



"With all the challenges in business today, it's important to have an active, pro-business ally to help commerce turn smoothly. For Timken, Ohio has been that ally."

Tim Timken *Chairman*The Timken Company
Canton

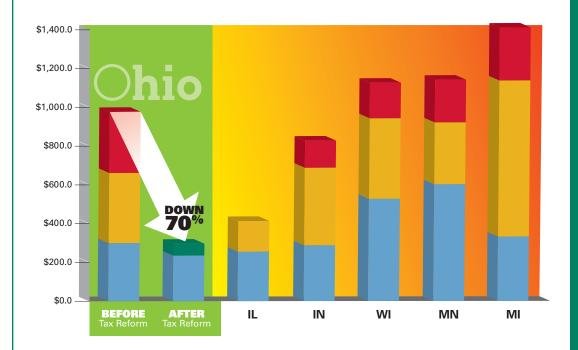
POLYMERS & CHEMICALS



Major State and Local Taxes: Ohio & Selected Locations

Before application of incentives and abatements Focus on business tax liability

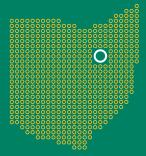
Dollars in thousands



	BEFORE Tax Reform	AFTER Tax Reform	IL	IN	WI	MN	MI
Summary Total	\$979.0	\$297.9	\$415.1	\$828.5	\$1,130.9	\$1,146.0	\$1,428.1
Of that total:							
Real Property Tax	0.0	0.0	0.0	0.0	0.0	0.0	0.0
Personal Property Tax	315.3	0.0	Exempt	139.0	187.3	220.7	286.5
Of that total:							
1) Market Value of Equipment	147.9	0.0	Exempt	134.8	181.7	214.1	277.9
2) Market Value of Furniture, etc.	4.6	0.0	Exempt	4.2	5.6	6.6	8.6
3) Market Value of Inventories	162.7	0.0	Exempt	Exempt	Exempt	Exempt	Exempt
State Corporate Income Tax	362.4	0.0	157.7	397.8	413.7	320.3	806.9
■ Business Privilege Taxes	0.0	60.0	n/a	n/a	n/a	n/a	n/a
Personal Tax Liability – State	301.3	238.0	257.4	291.7	529.9	604.9	334.6

Source: Ohio Department of Development, Policy, Research & Strategic Planning Office

What business leaders think



"The timing of Ohio's tax reform couldn't have come at a better time as Polymer Packaging searched for a suitable location to expand its operations. The elimination of the personal property tax at a time when we are going to invest so much in equipment and inventory will result in considerable savings that will help offset our increased working capital needs."

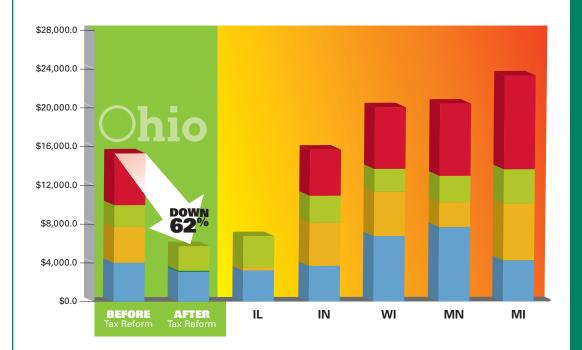
Jeff Davis
CFO

Polymer Packaging, Inc. Massillon



Before application of incentives and abatements Focus on business tax liability

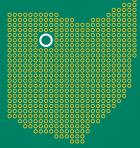
Dollars in thousands



	BEFORE Tax Reform	AFTER Tax Reform	IL	IN	WI	MN	MI
Summary Total	\$15,327.3	\$5,759.7	\$6,870.6	\$15,730.4	\$20,108.4	\$20,469.5	\$23,403.6
Of that total:							
Real Property Tax	2,216.2	2,462.4	3,204.6	2,800.8	2,274.9	2,669.3	3,479.9
Personal Property Tax	5,349.8	0.0	Exempt	4,726.0	6,368.5	7,504.7	9,741.6
Of that total:							
1) Market Value of Equipment	5,055.6	0.0	Exempt	4,587.0	6,181.2	7,284.0	9,455.1
2) Market Value of Furniture, etc.	153.2	0.0	Exempt	139.0	187.3	220.7	286.5
3) Market Value of Inventories	141.0	0.0	Exempt	Exempt	Exempt	Exempt	Exempt
State Corporate Income Tax	3,747.8	0.0	365.0	4,462.5	4,641.0	2,538.2	5,890.9
Business Privilege Taxes	0.0	127.6	n/a	n/a	n/a	n/a	n/a
Personal Tax Liability – State	4,013.4	3,169.7	3,301.0	3,741.1	6,824.0	7,757.3	4,291.2

Source: Ohio Department of Development, Policy, Research & Strategic Planning Office

What business leaders think



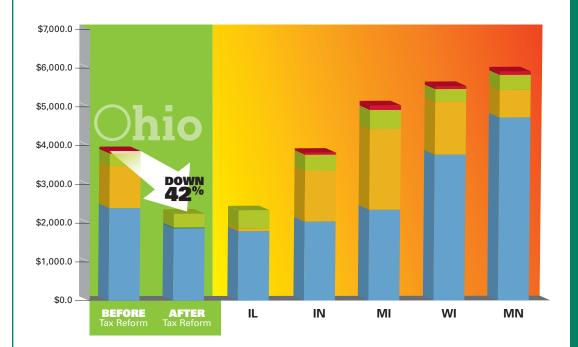
"As Cooper continues
to grow in a global
market, we appreciate
the efforts Ohio has
made to enhance
business opportunities
in the state."

Roy Armes
Chairman,
President & CEO
Cooper Tire & Rubber
Company
Findlay



Before application of incentives and abatements Focus on business tax liability

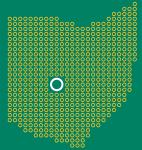
Dollars in thousands



	BEFORE Tax Reform	AFTER Tax Reform	IL	IN	MI	WI	MN
Summary Total	\$3,868.7	\$2,258.4	\$2,341.4	\$3,827.1	\$5,054.3	\$5,549.7	\$5,927.3
Of that total:							
Real Property Tax	322.4	358.2	466.1	407.4	506.2	330.9	388.3
Personal Property Tax	60.6	0.0	Exempt	55.6	114.6	74.9	88.3
Of that total:							
1) Market Value of Equipment	60.6	0.0	Exempt	55.6	114.6	74.9	88.3
2) Market Value of Furniture, etc.	0.0	0.0	Exempt	0.0	0.0	0.0	0.0
3) Market Value of Inventories	0.0	0.0	Exempt	Exempt	Exempt	Exempt	Exempt
State Corporate Income Tax	1,091.7	0.0	65.7	1,313.3	2,081.1	1,365.8	715.6
■ Business Privilege Taxes	0.0	9.3	n/a	n/a	n/a	n/a	n/a
Personal Tax Liability – State	2,394.0	1,890.9	1,809.6	2,050.9	2,352.5	3,778.2	4,735.1

Source: Ohio Department of Development, Policy, Research & Strategic Planning Office

What business leaders think



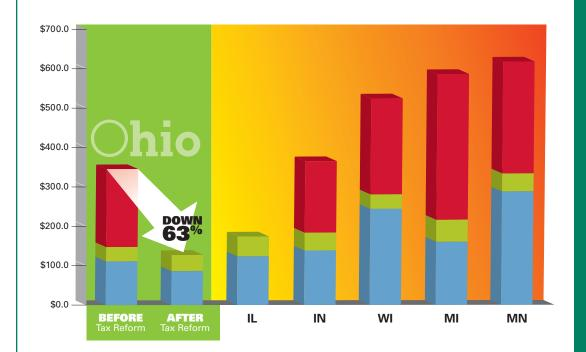
"Ohio's new tax
reforms will be
a great benefit to
our business and to
many of our financial
services customers
as well."

Nancy V. Kelly
Executive Vice President
Huntington National Bank
Columbus



Before application of incentives and abatements Focus on business tax liability

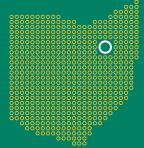
Dollars in thousands



	BEFORE Tax Reform	AFTER Tax Reform	IL	IN	WI	MI	MN
Summary Total	\$346.1	\$128.7	\$175.7	\$365.7	\$524.3	\$588.6	\$619.5
Of that total:							
Real Property Tax	36.3	40.3	52.4	45.8	37.2	56.9	43.7
Personal Property Tax	197.9	0.0	Exempt	180.1	242.8	371.3	286.1
Of that total:							
1) Market Value of Equipment	197.9	0.0	Exempt	180.1	242.8	371.3	286.1
2) Market Value of Furniture, etc.	0.0	0.0	Exempt	0.0	0.0	0.0	0.0
3) Market Value of Inventories	0.0	0.0	Exempt	Exempt	Exempt	Exempt	Exempt
State Corporate Income Tax	Company clas	Company classified as LLC Company classified as LLC					
■ Business Privilege Taxes	0.0	0.0	n/a	n/a	n/a	n/a	n/a
Personal Tax Liability – State	111.9	88.4	123.3	139.7	244.3	160.3	289.8

Source: Ohio Department of Development, Policy, Research & Strategic Planning Office

What business leaders think

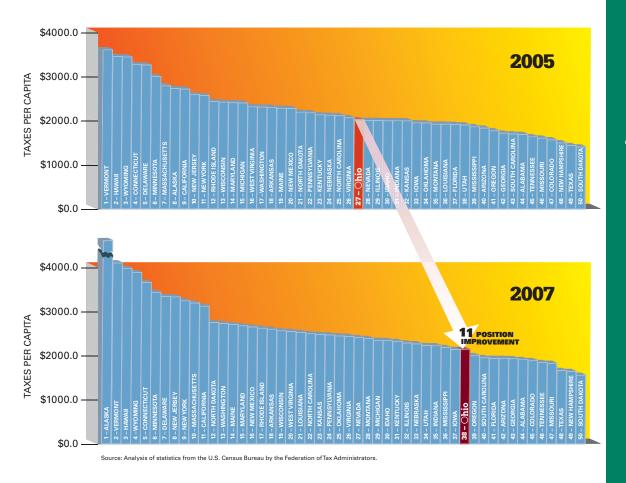


"We believe in strong partnerships with our customers, helping them maximize their opportunities at every touch point. Ohio's pro-business philosophy maximizes our opportunities in the same way."


André Thornton President & CEO ASW Global Mogadore

Lightening Ohio's state tax burden

Just two years into a five-year rollout, Ohio has already improved its standing among all 50 states by 11 positions (from the 27th position in 2005 to the 38th lowest tax state in 2007.)



What business leaders think



"We've grown and flourished in Ohio's business climate. The future looks brighter than ever."

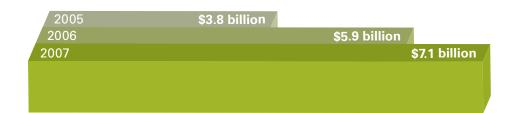
Kate Baily Vice President, General Merchandise Manager, Direct DSW, Inc. Columbus

The 20 largest private investment projects in Ohio announced or started last year


Company	Location	In millions	Project
1. GoodyearTire & Rubber Co.	Akron	\$890	New headquarters
2. American Electric Power	Coshocton	\$430	Electric power plant
3. Amylin Pharmaceuticals	West ChesterTwp.	\$400	New plant
4. General Motors Corp.	Toledo	\$332	Upgrade to transmission plant
5. Buckeye Biofuels LLC	Toledo	\$220	Ethanol plant
6. Ford Motor Co.	Sharonville	\$200	Upgrade to transmission plant
7. Altra Inc.	Marion Twp.	\$174	Ethanol plant
8. Cleveland Clinic	Mayfield Hts.	\$163	Hillcrest Hospital improvements
9. Poet Biorefining	Marion Twp.	\$130	Ethanol plant
10. Titan Tire Corp.	Bryan	\$125	Tire plant expansion
11. Avon Products Inc.	Washington Twp.	\$115	Cosmetics distribution/warehouse
12. Appleton Papers	West Carrollton	\$100	Coated papers plant
13. Aqua Paradise Waterpark	Lodi	\$100	Waterpark, hotel
14. Zinc Ox Resources	YorkTwp.	\$94.8	Zinc products plant
15. General Electric Co. Aviation	Peebles	\$90	Aircraft engine R&D
16. Ohio Renewable Fuels	Fremont	\$87	Ethanol plant
17. Humana Insurance Co.	Cincinnati	\$86	Insurance office
18. FedEx Ground	Perrysburg Twp.	\$80	Distribution hub
19. Banks Intermodal Transit Center	Cincinnati	\$76	Transportation hub
20. Whirlpool/Penske Logistics	Columbus	\$75	Appliance distribution/warehouse

Source: Ohio Department of Development Office of Strategic Research

New private investment growing in Ohio



What business leaders think



"We believe there is no better business to be in than ours and no better place to call home than Ohio."

James Hagedorn
Chairman & CEO
The Scotts Miracle-Gro
Company
Marysville

Companies that chose Ohio for expansion and/or investment

4over Inc

A&A Safety/Quattro

A&B Foundry & Machining

A.M. Leonard

ABC Manufacturing

Advanced Engineering Solutions

Advantage Powder Coating

Aerosport Modeling

AIDA Dayton Technologies

AIDCO International

AK Athletics

AK Steel

Akro-Mils Al Neyer

Alcoa Inc

All Pro Freight Systems

Allen Aircraft

Alpha Technologies Altra Inc

American Augers

American Electric Power

American Punch Co

American Stone

American Tank and Fabricating

American Trim

Amerimulch

Ampac Packaging LLC

Amylin Pharmaceuticals

Anchor Companies

Appleton Papers

Applied Medical Technology

Aqua Paradise Waterpark

ARES Inc

Armor Holdings

Artco Group

Ashtabula City Ind Park

A-Stamp

ATK Space Systems

Avon Products Inc

B&B Plastics Recycling

Ball Metal Corp

Baltic Avenue Enterprises

Banks Intermodal Transit Center Banner Service Corp

Barberton Citizens Hospital

Bare Escentuals

Bateman Road

Batesville Logistics BDC Management Group

Bear Creek Capital

Bear Creek/Harry & David

BEAR Materials/Renegade

Bedrock Group

Benchmark Group

Berk Enterprises

Bestway Motor Lines

Bettcher Industries

Bicron/St Gobain

Bilco Co

Biltrite Industries

BJ Alan

Blanchard Valley Health System

Bob Evans Boeing Co

Boltaron Performance Products

Bosch Rexroth AG **Brilex Industries**

Brown-Campbell

Buckeye Biofuels LLC

Buckeye Ethanol/McGinnis

Bucyrus Community Hospital

Budenheim USA

Bullen Ultrasonics

Bunge North America

CAMACO Inc

Cambria Manufacturing

Cambria Suites

Candlewood Suites

Cardinal Health

Casto Deerfield Ltd

Celina Hospitality

Cellucom Outlet Inc

Cellular Technology

Center Point Dev LLC

Central Park of Gahanna

Charles River Laboratories

Checkered Express

Chemcentral

Chemtron

Cincinnati Children's Hospital

Circleville CIC

Clark State

Cleveland Clinic

Cleveland Clinic/Hillcrest

Cleveland Hopkins Airport

Cleveland Wire Cloth

Clovervale Farms Inc

Coastal Pet Products

Cole Realty

Coleys Inc

Collins Ink

Columbia Chemical Corp

Comfort Inn & Suites

Computer Sciences Corp

Continental Airlines

Cooper Farms

Cornwell Quality Tools

Corridor D Bridge Country Inn & Suites

Covert

Covington Capital

Crafts Americana Group

Crate & Barrel

Creative Cabinets Systems Inc

Crown Battery

Crown Equipment Crown Partners LLC

Crowne Plaza

Crucible Materials Corp

Custom Manufacturing Solutions

Cutting Systems Inc

Daimler Group Dannon Co

Dayton International Airport

Dayton Origin

Delta Systems DermaMed Coatings Co

DHL Diagnostics Hybrids Inc

DP Partners

Dublin Building Systems

Duke Realty

DuPont DuPont/Liqui-Box

Durable Corp

Eagle Machinery & Supply

Dyna Flex Inc

EchoStar Elixir LLC

Elyria Foundry

Embassy Suites - Airport **Enterprise Information Mgmt**

Enterprise Rent-a-Car

Enviro-Flow

EPD Inc

Equity Administrative Services

ERetailing

Exel/Dannon

Expediting Co Inc

Extudex Corp **EZ Grout Corp**

F&P America

FedEx Ground

Ferriot Inc Finton Equipment

FirstEnergy Corp

FirstGroup America

Fisher & Paykel

Florida Production Engineering Ford Motor Co

Foundations Children's Products Freeman Schwabe Machinery

Frontier Steel Co

G&M Media Packaging

Galion Community Hospital

Galion Municipal Airport GE Aviation

GETransportation Systems

Geis Cos

General Aluminum Mfg Co

General Dynamics General Films

Global Contact Services

GI Physicians

Glunt Industries Inc

GM Corp GM Corp/James Group

Golden Heritage Foods

GoodyearTire & Rubber Co

Grandview Hospital

Great Lakes Brewing Co

Green Investment Group

Green Source Products

Greene Memorial Hospital

GSW Manufacturing Guardian Glass

H&STool

Hampton Inn

Hancock Wood Electric

Harco Manufacturing

Headwaters Resources Health Plan Services

Heart Institute of NW Ohio

Heartland Refinery Group HEF USA

Hendrickson USA

Heritage Stone

Hexion Specialty Chemicals Inc Hinkley Lighting

Hirzel Canning Co Holiday Inn

Holiday Inn Express

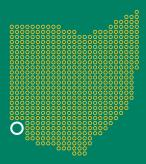
Holophane Corp Homewood Suites

Honda of America Hope Hotel

Humana Insurance Co Hyland Software

Hyperlogistics Group

What business leaders think



"There are many cities and towns around the world that P&G people call home, but Ohio has always been home to our corporate headquarters. We're proud of our

A.G. Lafley Chairman of the Board and CEO The Procter & Gamble Company Cincinnati

Ohio history and

committed to a future

of growth in Ohio."

Imasen Bucyrus Technology Industrial Developments Int'l Industrial Partners LLC Industrial Tool & Machine Industrial Works Management InfoCision Management Infra-Metals Co

Inservco Insurance.com Inc Intechra LLC Intelect Medical

International Automotive Components

Iwata Bolt USA James H Gettles LLC Jefferson Industries Corp JK-CO LLC

JM Smucker

Johnson Brothers Rubber Co Johnston Aviation Co

JointTownship District Hospital

Kalahari Resorts Inc Kellogg Co

Kenan Advantage Group Kendle International Inc

Kent Display Key Resin Co Khempco

King's Command Foods Kirco Development LLC

Kiser Enterprises Koch Foods Kowit & Passov Kraft Power Co Lake Hospital System

Lastar Inc

Laszeray Technologies Lima Memorial Health System Lincoln Electric Co

Logistics Support Management Luxottica / Cole Vision

Lvondell Chemical Mack Industries Macomb Group Macy's Mane Inc

Marathon Petroleum Co Marietta College Marion Industries Marriott Courtyard Mattingly Foods Inc Maui Sands Resort Mercer Landmark Mercy Hospital Meritex Columbus LLC

Metalworks 95 Inc MEVA Framework Systems

Miami University Microtel Inn Mid-States Packaging Millat Industries Miller Brewing Co Miller Valentine

Mills-Morgan Development

Morning Pride Morton Salt Multi-Color Corp

Myers Industries / Akro-Mils National Biological Corp

NDT Ltd

Nelson Manufacturing Neturen America Newman Technology **Next Generation Neyer Properties** Nibco Inc Nissin Brake Nissin Brake Ohio Norfolk Southern

North American Bus Industries Northgate Commerce Center Northwest Industrial Bypass

Now Software

Ohio Northern University Ohio Renewable Fuels Okamoto Industries **OKS-Ameridial Inc** Omincare/Westhaven OmniSource Corp **OMYA** Industries Opus North Corp

OrthoHelix Surgical Designs Otterbein Retirement Owens Community College

Owens Corning PAC National / Compartir Pacejet Logistics Pacific Fuel Cell Corp Pandora Manufacturing Co

Parker Hannifin PartsSource LLC PatentHealth Inc Payless Shoe Source PCC Airfoils LLC Philips Medical Pilot Plastics Pizzuti Development PJAX Freight System

PlanetSpace Plastic Recycling Technology

Plastikos Corp

Plus Management Services

Poet Biorefining Polymer Machinery **Power Direct**

Preble County Medical Center Premier Development Partners

Prime Technology Primerose Retirement Printing Concepts Inc Procter & Gamble ProQuip Inc Qbase Inc Quadax Inc.

Quality Electro Dynamics Quality Machining Quick Clinic

RAS Manufacturing Red Roof Inns

Reduction Engineering Inc

Reiter Dairy

Renegade Materials Corp Renewable Agricultural Energy

Republic Engineered Products Rescentris Inc Residence Inn Resource Ventures Restaurant Depot Restoration Hardware Inc Ricerca Biosciences LLC Rickenbacker Int'l Airport Rieter Automotive Riffle Machine Works Ring Container Risk International River's Bend HealthCare Road Runner Sports

Rookwood Corp Ross Casting & Innovation Inc Ross Products/Abbott

Route 7

SBC

S&G Manufacturing Group Saehwa Machinery Co Sandridge Food Co Sanson Co

Schindler Elevator Corp Schipper Group Schumacher Dugan SDC / Steven Douglas Corp

Sedgwick CMS Sensus LLC Sewer projects SEW-Eurodrive Shafer Redi-Mix Shearer's Foods Inc

Shiloh

Signet Enterprises Silgan Plastics

Simon Roofing & Sheet Metal Sinclair Community College

Smyth Automotive Sogeti USA LLC Sonoco Products Co Spader Freight Spartan Chemical

Specialty Metal Processing

SpeedFC Inc SpineMatrix Inc Springhill Suites Spunfab

Stage Stores/Specialty Retailers

Starr Manufacturing Staybridge Suites Stress Engineering Struthers Metal Service Style Crest Products Suavely Building Co Summer Garden Food Mfg

Sun Chemical Switchback Group Tata America /TCS

TCP Inc TeleTech

Tenneco Automotive Teradata Corp Therics LLC ThermaFab Alloy THK Manufacturing Timken Co Titan Tire Corp Toledo Riverview Hotel

Towne Place Suites Tropical Fruit & Nut Trust Technologies/Kilroy

TTI Floor Care Union Rural Electric Universal Tire Molds University Inn

University of Northwestern Ohio

USF Holland/Roadway Valley Metal Works Value Place Hotel Verizon Wireless Veyance Technologies Viking International VNC Bearing Inc Volunteer Energy

Wannemacher Enterprises Wave Development LLC Wellington Orthopaedic Wellman Products Wheeling Pittsburgh Steel Whirlpool Corp Whirlpool/Penske Logistics


Wingate Inn

Woodbine Products Woolpert LLP Workflow.com

Wright Distribution Centers Wright Materials Research Co Yachiyo of America ZincOx Resources plc

Zyvex Performance Materials

What business leaders think



"Creating value for our shareholders is one of RPM's primary goals. Ohio's business-friendly environment helps us remain a very attractive investment year after year."

Frank C. Sullivan President & CEO RPM International, Inc. Medina

A conversation about the impact of Ohio tax reform...

Two years into the implementation phase of tax reform, Tom Zaino, Member in Charge of the Columbus office of McDonald Hopkins and former Tax Commissioner of the State of Ohio, asked two corporate tax directors and a small business owner to provide their thoughts and assess progress. The respondents are: **Tom Kemen**, Associate Director, Economic Development & Tangible Taxes, Tax Division, The Procter & Gamble Company; **Vince Magnacca**, Manager, State & Local Tax, Goodyear Tire & Rubber Company; and **Michael Bass**, President & CEO, Hy-Ko Products Company.

Zaino: One key goal of the tax reform was to provide Ohio-based companies an advantage when competing in the global economy. What has the 2005 Ohio tax reform meant for your business?

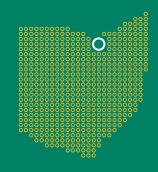
Kemen: The new tax act phased out two tax structures that severely penalized in-state businesses... the corporate income/franchise tax and the business personal property tax. Both of these tax structures placed a larger tax burden on in-state businesses that had already made significant commitments to Ohio through capital investment and job



creation within Ohio. There should be no question the tax reform will achieve its purposeful goal, which is to enhance Ohio's ability to attract new business and encourage existing businesses to expand.

Our company continues to invest capital in our existing Ohio locations. P&G's manufacturing plant in Lima, OH is a good example. This plant competes internally versus several other North American sites to be the low cost provider of P&G's liquid detergent business. Within the last three years, P&G has invested over \$150 million in capital at the Lima plant to expand its production capacity, provide additional warehouse capacity, and lower operating costs. The expansion is expected to create about 70 additional jobs.

What business leaders think




"From our headquarters in Ohio, Invacare has become the world leader in the manufacture and distribution of home medical products.

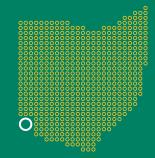
The state's new tax laws will help us continue to grow."

A. Malachi Mixon, III Chairman & CEO Invacare Corporation Elyria Bass: As a manufacturing and distribution company based in Ohio for over 50 years, the elimination of the personal property tax on equipment and inventory provides a distinct competitive advantage by lowering our cost of maintaining our core operations in Ohio. In addition, the significant reduction of income taxes with the replacement of the CAT tax also is a benefit, because a significant amount of our sales occurs outside of Ohio. Realizing these savings gives us additional capital to redeploy and reinvest into our equipment and new inventories. These are exciting opportunities for us to expand our core business.

Magnacca: The phasing out/elimination of the personal property tax will spur economic investment of both inventory/distribution center type businesses and increase manufacturing and related jobs in Ohio. Eventual elimination of Ohio Corporate Income/Franchise taxes also provides similar incentive for businesses to locate here or stay here. Our recent announcement to build a new Akron Corporate Headquarter Campus and, thus, stay in Akron was based in part on the 2005 reform. For Goodyear, our total Ohio tax liability has stayed about the same after the 2005 Ohio tax reform, but we now believe that our tax payments will be more stable in the future. Stability and predictability are important to Goodyear, and the Ohio reforms helped solidify the tax burden.



What business leaders think



"COBCO Enterprises
has called Ohio
home for almost eight
years and has seen
great success. Ohio's
pro-business environment and tax reform
have been extremely
instrumental and I
look forward to the
years to come."

Cynthia Booth
President & CEO
COBCO Enterprises
Cincinnati


Ohio tax reform: Year 2 in review

Zaino: How would you assess the impact of the reforms on new capital investment in Ohio? Do you think the new tax structure encourages a closer look at Ohio as a viable location option?

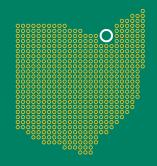
Kemen: Ohio's tax structure would certainly encourage a closer look because it no longer penalizes businesses with a large in-state physical presence.

Bass: Our company is building sales in certain product lines where we act as a distributor of products made in Asia. With the tax reforms that are now operating in Ohio, we are building strategic alliances with foreign entities to set up manufacturing closer to our Ohio operations. This should diminish our costs by cutting down the amount of logistical time to fill our supply chain, thereby reducing our levels of inventory, increasing turns and improving our ROI.

Magnacca: Ohio-based companies should benefit from Ohio tax reform since, for the most part, Ohio investment and Ohio taxable income are now made or earned "tax-free" for Ohio purposes. Only Ohio sales/gross receipts are taxable under the CAT tax.



What business leaders think



"Ohio has been our partner in providing premier customer service, steady growth and financial performance from which we serve customers in towns and cities across the world."

Don Washkewicz
Chairman & CEO
Parker Hannifin
Corporation
Cleveland


Zaino: The new tax structure is expected to help encourage increased exports from Ohio-based companies. If you were CEO of a company with non-U.S. customers, does the new tax structure offer you an advantage to profitably increase your business?

Bass: During the last three years, our company has begun exporting to Mexico. With the elimination of the personal property tax and restructuring of the corporate income taxes, we can manufacture in Ohio and move product down to Mexico quicker and with no duties (NAFTA). With modern logistics, getting product from Ohio to anywhere in North America is quite easy and allows us to keep our executives and management teams centrally located, while being able to support sales activities virtually anywhere. The costs of doing business in Ohio are lower, which discourages us from looking elsewhere because of tax overhead decision-making.

Magnacca: Goodyear is a major exporter, of course, and with our thousands of non-U.S. customers, these reforms are helping to increase our business.



What business leaders think




"As we've grown,
Ohio has been an
important business
partner. Recent tax
reforms have created
opportunities for even
greater success in the
years to come."

Scott Farmer CEO Cintas Corporation Cincinnati

Ohio tax reform: Year 2 in review

Zaino: In addition to helping to grow Ohio's economy, among the guiding principles of the tax reform initiative were fairness, equity and simplicity. How would you assess the results of tax reform from those three perspectives?

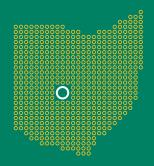
Kemen: Ohio's tax reform has clearly helped most in-state businesses, as it has shifted the tax burden to companies that earn income from their sales within Ohio but may not have a large physical presence in the state. Clearly, the tax reform has drastically reduced our company's Ohio tax compliance efforts. We spent almost four months of a full-time tax manager's time in the tax compliance effort to complete our Ohio multi-county property tax return and corporate franchise tax return. The new CAT requires minimal effort each month to extract the data and submit our return, and the work is now being done by administrative resources versus tax technical experts.



Bass: Now that the state is closing in on the four- or five-year phase-in cycle, manufacturers are seeing the "daylight" to the administrative burdens which we're all worried about. We are trusting our legislators to maintain the simplicity of CAT and not add additionals just when the "eureka" is achieved.

Magnacca: There can be no doubt that the Ohio tax reforms have leveled the playing field on fairness, equity and simplicity. Everyone (in particular former companies outside of Ohio that may be paying little or no Ohio tax) should be paying the CAT. As it is currently set up, there is no hiding from it, and with the low tax rate; the CAT alone should not be a hindrance for companies to do business in or with Ohio companies. As long as the rate stays low, equity and fairness will be possible.

What business leaders think



"The two aspects of
the tax reform that
are of greatest interest to entrepreneurs
are 1) no tax on the
first \$1 million in
annual gross receipts
and 2) the elimination
of taxes on the sales
of goods and services
to customers outside
of Ohio."

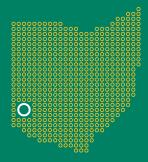
Tim Tsao Vice President Sales & Marketing Kahiki Foods, Inc. Columbus Zaino: Some policymakers and business people are advocating a "wait and see" attitude before proposing any more changes to the state tax code. How important is it that the assumptions underpinning the new tax structure are playing out as valid two years into implementation of the new tax structure? Is tax reform working, in your view?

Kemen: Businesses require a stable tax environment. Therefore, it is very critical that we adopt a "wait and see" mentality before considering any further changes. Revenues raised by the CAT tax since its inception have met or exceeded initial projections, which indicates the assumptions made at the time of the tax reform were valid. The fact that revenues have exceeded initial estimates may be an indication that the tax reform is, in fact, accomplishing its objective of increasing Ohio's business opportunities. A good gauge of the tax reform's success will be measured by the ability to sustain a relatively low CAT tax rate over an extended period.



Bass: As a business manager in the United States, everyone expects us to be credible, honorable and trustworthy in our agreements and projections. Financial institutions, governmental agencies and customers are all pressuring us to adhere to their strict policies and regulations. From our perspective, all of these constrictions are roadblocks to doing business and managing costs downward. In the tax and fiscal area of a company's budgetary process, we've been duped too often at the federal, state and local levels where legislation is passed and never given enough operational cycle to stabilize a businessman's planning process. We've become suspicious of how legislators change the rules of the game too quickly and too often. Instead of the "wait and see" attitude, we need a "prove it to me" mindset before passing judgment. My hope is that Ohio implemented its CAT tax reform for all of the right reasons, and it will let the process function for a considerable length of time to show everyone how effective it truly is in helping Ohio compete.

What business leaders think



"Ohio's tax reform was extremely instrumental in our investment in the facility in Butler County. In our business, it is very important to make wise decisions about where to locate a facility and why.

The tax reform benefits absolutely put Ohio at the forefront of attractive locations, and we definitely made the right choice."

Ron Ricotta
President & CEO
Century Mold Co., Inc.
Middletown

A look at the Tax Foundation 2008 Business Tax "Climate" Index

Why the numbers DON'T add up

Executive Summary
William Driscoll and Howard Fleeter
Education Tax Policy Institute



The Tax Foundation released its 2008 business tax climate index in the Fall of 2007. Ohio ranked 46th out of 50 states where the ranking proceeds from #1 as best to #50 as worst.

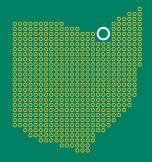
The Tax Foundation report assigns a score to each state. The report claims that the score quantifies the state's business tax climate. Each state's final score results from the creation of scores from five areas of tax policy — corporate tax, personal income tax, sales and excise tax, property tax and unemployment compensation tax. A separate "index"

for each of these tax types results from two scores developed from the sub-indexes of rate structure and tax base for each of the five areas.

The deeply flawed nature of the "research" behind the index appears in many ways:

- 1. The ranking system involves a process of assigning arbitrary weights to different aspects of each state's tax system. Not only does no research support the assignment of these weights, but the report does not even show the full distribution of those weights among the various parts of each tax system. As a result, readers have no opportunity to assess the details underlying the index.
- 2. The Tax Foundation explicitly endorses anecdotal "evidence" as a sound basis for tax research.
- 3. The ranking system intentionally excludes the one method of comparison used by other assessments of tax climates: relative per capita or per income tax burdens. Such comparisons of tax burdens rely upon objective measures of taxes rather than a subjective scoring system with its opportunities for manipulation.

What business leaders think



"Lincoln Electric built its business on innovative products and management. Ohio's business-friendly tax environment encourages and stimulates innovation, growth and expansion."

John M. Stropki
Chairman
President & CEO
Lincoln Electric
Cleveland

4. Four faults characterize the Tax Foundation index:

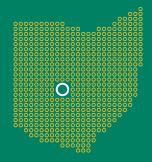
A. Reduction of a Principle to Absurdity

The business climate index rests upon the principle that the best taxes have a broad base and a low rate. In fact, most tax experts agree with this principle, but the Tax Foundation takes this general guideline to extreme lengths. For example, its comparison of state income taxes emphasizes rate structures. The comparison method rewards states with flat rates and penalizes those with graduated rate structures. This rating method scores Oregon as a better tax climate state than Ohio because Oregon has fewer rate brackets, and its highest rate engages at a much lower level of income compared to Ohio. The absurdity of Oregon's higher score appears in a comparison of the actual tax burdens imposed in the two states. At every income level, Oregon taxpayers pay higher income taxes than Ohioans. At incomes between \$40,000 and \$120,000, Oregon income taxes equal about one and one-half times the amount of Ohio income tax burdens. A simple rate structure has value. However, the amount of actual taxes paid is unquestionably the most important aspect of tax climate. To its detriment, the Tax Foundation index relies on the rate structure principles and ignores actual tax burdens.

B. Arbitrary Benchmarks

The method used to rank state tax climates assigns different percentage weights to different parts of each tax system — corporate taxes, income taxes, sales taxes, property taxes and unemployment taxes. Each of these parts of the tax system is divided into a tax rate division and a tax base division. The two divisions weigh equally. However, the application of this method to Ohio's property tax system shows how arbitrarily the method works. The "rate" division of the property tax actually compares per capita property taxes and property taxes as a percent of income. The property tax base division assigns a score based on whether a state does or does not levy seven specific kinds of taxes, such as intangible property taxes, inventory taxes or estate taxes. The ranking index punishes a state for imposition of one or more of these taxes. Ohio does impose some of these taxes, but their total burden equals about \$1 billion. In contrast, the taxes considered in the property tax rate division raise \$13 billion. Yet, the Tax Foundation ranking method assigns equal weight to both divisions.

What business leaders think



"Strategically, we see serving the global market as a key to future growth. Ohio's new tax structure promises to be a wonderful enabler for us. The fact that revenues generated outside of Ohio are not taxed is a great benefit."

Paul Kolada
Principal & Founder
Priority Designs
Columbus

C. Emphasis on Some Principles While Ignoring Others

The business climate index claims to follow the principle that taxes should employ low rates on the broadest possible base. However, the ranking method does not extend this principle beyond each individual tax to the whole tax structure of a state. Instead, it does the opposite. The ranking method rewards states for avoiding the use of a particular tax. For example, Oregon gets the highest possible sales tax score because it does not have a sales tax. Washington gets the highest possible income tax score because it does not have an income tax. Both states have relatively unbalanced systems in which the omission of one tax from the tax structure tends to require over-reliance on another tax. Washington has relatively high sales taxes, and Oregon has relatively high income taxes. In fact, public finance experts recommend revenue systems in which a state balances reliance on different sources of revenue: consumption (sales and excise taxes), income, and wealth (property and estate taxes). Ohio's tax structure follows this principle. Indeed, the principle amounts to an extension of the notion that taxes should apply at low rates to a broad base. However, the Tax Foundation index punishes states like Ohio for following this principle.

D. Subjectivity of the Tax Climate Index


In 2004, the Tax Foundation ranked Ohio 29th in its tax climate index. For 2006, the organization changed its method by dropping a sub-index based on a state's fiscal balance in favor of a wealth tax sub-index. The change dropped Ohio's rank from 29th to 49th although no change had occurred in the Ohio tax structure itself. The changes in the ranking method from 2004 to 2006 show the extent to which the Foundation's subjective selection of categories for comparisons and the weights used in them can be manipulated to make dramatic changes in states' rankings without any changes in the underlying reality of state tax structures.

Conclusion

The Tax Foundation business tax climate index provides a poor indication of Ohio's true tax situation:

1. The index focuses on tax structure rather than actual tax burdens. A state with a more attractive tax structure (at least in the eyes of the Tax Foundation) but higher actual taxes can receive a more favorable ranking than a state with a less attractive structure but lower taxes. This is completely contradictory to universally accepted economic theory regarding consumer and producer behavior. While the Foundation proudly proclaims that they are not attempting to compare tax burdens across states, this admission is the study's fatal flaw, as this is the only valid comparison to be made.

What business leaders think



"The new tax structure is designed to help companies with a global book of business. The fact that new machinery and equipment is exempt from property tax encourages companies to upgrade and become more efficient. The fact that sales to customers outside of Ohio are not taxed helps companies be more competitive in pricing while maintaining margin."


Eric Boltz
President
Marathon Sensors Inc.
West Chester

- 2. The actual construction of the tax climate index is based wholly on subjective judgments made by the Tax Foundation regarding the relative role of different factors. In some cases, different factors are weighted equally in a simple "check-off" fashion, creating a bias against states with more balanced tax systems. In other cases, factors are weighted on the basis of the variability across states rather than the actual revenue importance, as would be the case in a more standard interstate tax analysis. As a result, a state which performs unfavorably on a low revenue tax with a wide variance can score lower than a state which performs unfavorably on a high revenue tax with lower variance. In dollar terms, which are the only terms that influence consumer and producer behavior, the second state truly has the less favorable tax climate though the Tax Foundation methodology would lead to the opposite result.
- 3. The methodology is inconsistent, and arguably irresponsible, in the extent to which it takes future tax changes which have already been enacted into account in its rankings. The Tax Foundation intentionally used the year 2008 in the title of this report, implying that readers should use the findings as they think ahead to future decisions. In light of this, the choice to not incorporate all known information about future tax changes which have already been enacted is both incomprehensible and indefensible.
- 4. Modification of the Tax Foundation Methodology shows great fluctuation in state rankings. The Tax Foundation has, perhaps inadvertently, performed a type of sensitivity analysis of its state ranking methodology. By modifying the methodology used to construct the rankings and then retrofitting the results to prior versions of the study, the Tax Foundation has shown that the old method and the new method lead to very different assessments of the same state tax systems. While the Foundation might argue that the new methodology is now superior to the old, the reality is that both the old and new methodologies are based upon subjective, though differing, judgments about what is important and how it should be weighted. Close scrutiny, however, shows that neither methodology provides a reliable or useful measure of relative state tax climate.

Based upon the above considerations, policymakers would be well-advised to rely upon more traditional methods for assessing comparative state taxes provided by analysts driven by objective motives rather than by ideological beliefs.

A more detailed analysis of the Tax Foundation's business tax climate index appears at the Education Tax Policy Institute's website: www.etpi-ohio.org.

What business leaders think



"Our partnership
with Ohio gives us
a competitive edge
in developing and
commercializing
new products. We are
excited about bringing
our company's
technology, global
business and financial
leadership together
in Ohio."

Craig S. Shular
President & CEO
GrafTech
International, Inc.
Lakewood

FAQ

Why do the national rankings continue to rate Ohio as a high tax state?

Most of the rankings rely on analysis of national databases that report state level tax burden in a consistent manner. Unfortunately, these databases are typically two years in arrears. Consequently, the numbers do not yet reflect the positive impact Ohio companies and citizens are realizing from Ohio's tax reform. Additionally, the Ohio tax reform is being rolled out over a five-year period ending 2010. This means most databases will not accurately reflect the full impact of Ohio's tax reform until the 2012 rankings.

Why does the Tax Foundation rank Ohio as a high tax burden state?

We respectfully disagree with the Tax Foundation's characterization of Ohio's tax burden. The Tax Foundation studies provide additional evidence on Ohio's non-competitiveness prior to reform. However, they provide no practical insight into the impacts of the new Ohio tax system. Their studies are looking backwards at the old system and, at best, only reflect the first year's impact of the reformed system. On a more fundamental basis, the Tax Foundation analysis is not based on actual dollars paid by businesses in state and local taxes. That is, in part, why the top states in the list tend to be states with no individual income taxes and/or no general sales tax. If you are interested in making a capital investment in Ohio, we would recommend that the best way to understand the real impact of Ohio's tax reform on your bottom line is to request a custom report from the Ohio Department of Development. They will take your projected data and provide an estimated tax figure. You can contact the Ohio Department of Development at their toll-free number (1-877-466-4551) and ask for a business development specialist.


Has CAT collection been consistent with the original forecast?

Actually, according to the Ohio Tax Department, CAT revenue is ahead of forecast. In FY '06, collection ran +27% ahead of forecast, and in FY '07, it ran +17% ahead of forecast. This is a very positive indicator and suggests the supporting financial projection of tax reform impact was appropriately conservative.

CAT revenue performance (\$ millions)

	FORECAST	ACTUAL	INDEX (%)
FY '06	214.4	273.4	127
FY '07	506.6	594.9	117

What business leaders think



"The new tax structure sends a clarion call to the investment community and business leaders across the country that Ohio, indeed, means business — breathing life into the defining vision the BRT established at the outset of its tax reform initiative: Ohio's tax climate will be viewed across the country as a distinctive public asset in our state's economic growth and standard of living; by the end of the decade, we will begin to see an upturn in business investment and job creation that is directly attributable to changes in state and local tax policy."

Richard A. Stoff
President
Ohio Business
Roundtable

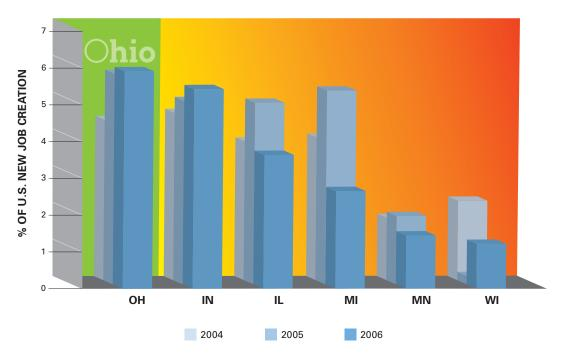
Is there any confirmation that the new tax structure is actually resulting in a further improvement in the cost of doing business?

The new tax law is being implemented over a five-year period. But there are early important signs it is having a positive effect on the Ohio business climate.

FIRST REASON TO BELIEVE — The Milken Institute, an independent third party organization, produces a Cost-of-Doing-Business Index (www.milkeninstitute.org). In 2007, Ohio's overall ranking improved three places versus the last published report.

SECOND REASON TO BELIEVE — Another way to assess the impact is to look at how competitive Ohio is in new job creation. Ernst & Young compiles an annual assessment of new job creation by state and reports it in The U.S. Investment Monitor publication. In 2006, Ohio ranked best in the Midwest and 4th overall nationally. Ohio accounted for 5.9% of new job growth in America. This is an index of 103 versus 2005, and 136 versus 2004, suggesting a positive impact of tax reform on job creation.


New Job Growth Trend



THIRD REASON TO BELIEVE — A third way of triangulating an answer is to look at the number of capital investment projects completed. *Site Selection* magazine reports these data annually and awards the Governor's Cup to the state with the most completed projects. In both 2006 and 2007, Ohio won the prestigious Governor's Cup by leading the nation in the number of executed capital investment projects.

The above three independent indicators strongly suggest Ohio's tax reform is having a positive impact on the state economy. More and more capital investors are looking at Ohio as a great place to build a successful global business and enhance shareholder value.

A postscript...



Ohio's successful tax reform effort exemplifies "best-in-class" of the public-private partnership. This publication speaks through the voice of many of those public and private sector leaders - from the executive and legislative branches of state government to members of the Ohio Business Roundtable and other business and community leaders. Without diminishing any of this leadership, we especially acknowledge the sustained professionalism and outstanding technical support of the staffs of the Ohio Department of Taxation, Ohio Department of Development, the Ohio Legislative Service Commission and legislative caucuses in each chamber. Ohio's citizens are fortunate to have such talented and dedicated public servants working on their behalf.

Members of the Ohio Business Roundtable



AK Steel - James L. Wainscott American Electric Power - Michael G. Morris* American Financial Corporation - Carl H. Lindner The Andersons - Richard P. Anderson* AT &T Ohio - Thomas C. Pelto Aultman Health Foundation - Ed Roth Battelle - Carl F. Kohrt* Bricker & Eckler LLP - Rich Simpson Calfee, Halter & Griswold - Brent Ballard Cardinal Health - R. Kerry Clark The Castellini Group of Companies - Robert Castellini* Catholic Health Partners - Michael Connelly Chemical Abstracts Service - Robert Massie Cincinnati Bell - Phillip Cox* Cincinnati Children's Hospital - James M. Anderson Cintas Corporation - Scott D. Farmer Cleveland Clinic Foundation - Delos M. Cosgrove, M.D.* Columbia Gas of Ohio - John W. Partridge, Jr. Convergys Corporation - David Dougherty Deloitte & Touche LLP - John McEwan Diebold, Incorporated - Thomas Swidarski Dispatch Printing Company - John F. Wolfe Dominion Resources - Bruce Klink Duke Energy - Sandra Meyer Eaton Corporation - Alexander M. Cutler Ernst & Young LLP - Michael Ventling Fifth Third Bancorp - Kevin T. Kabat* FirstEnergy Corp. - Anthony J. Alexander* Forest City Enterprises - Albert Ratner Frisch's Restaurants - Craig F. Maier General Electric - Scott Donnelly The GoodyearTire & Rubber Company - Robert Keegan Honda of America Mfg., Inc. - Tsuneo Tanai Huntington Bancshares Incorporated - Thomas E. Hoaglin The J. M. Smucker Company - Timothy P. Smucker Jones Day - Lyle Ganske KeyCorp - Henry L. Meyer III* Kokosing Construction Co., Inc. - Wm. Brian Burgett KPMG, LLP - Phillip R. Smith LexisNexis - Kurt Sanford Limited Brands - Leslie H. Wexner* Longaberger Company - Tami Longaberger Macy's - Thomas G. Cody McKinsey & Company - John Warner Medical Mutual of Ohio - Kent W. Clapp Milacron, Inc. - Ronald Brown The Milenthal Group - David Milenthal National City - Peter Raskind and Michael Gonsiorowski Nationwide - Jerry Jurgensen* NetJets - Daniel H. Rosenthal New Albany Company - John W. Kessler OhioHealth - David P. Blom The Ohio State University - E. Gordon Gee Owens Corning - Michael Thaman* PNC Bank, N.A. - S. Kay Geiger PolyOne Corporation - Steven Newlin Porter, Wright, Morris and Arthur - Robert W. Trafford Premier Health Partners - Tom Breitenbach PricewaterhouseCoopers - Michael Petrecca The Procter & Gamble Company - A.G. Lafley Rockwell Automation - Steve Eisenbrown RPM International, Inc. - Frank C. Sullivan* Scotts Miracle-Gro - James Hagedorn Sherwin-Williams - Christopher Connor Soin International - Rajesh K. Soin Squire Sanders & Dempsey - Thomas Stanton State Farm Insurance - Ed Rust and Paul Smith STERIS Corporation - Walter Roseborough Time Warner - Terry O'Connell The Timken Company - Ward J. Timken, Jr. * TriHealth - John Prout University Hospitals Health System - Thomas Zenty

The Ohio Business Roundtable is a partnership of the chief executive officers of the state's major business enterprises. Established in 1992, the BRT was created in the belief that business leaders in a pluralistic society should have an active and effective role in the formulation and evaluation of public policy. The BRT's mission is to apply the knowledge, experience and insight of its CEO members, working in partnership with public leaders, to solve complex problems affecting Ohio's overall social and economic vitality. The principal strength of the BRT is the extent of participation of the CEOs of the member firms, working together on specific issues where their business experience can make a significant contribution in effecting innovative change. In an effort to provide a broad base of information for the decision-making process, membership is diversified by industry sector and geographic location. Thus the CEOs, representing some 100 companies in all fields, can present a cross-section of thinking on critical statewide issues. The Ohio Business Roundtable is highly selective in the issues it addresses; a principal criterion is the impact on global competitiveness. The chief executives are committed to advocating public policies that foster vigorous, sustained economic growth and an improved standard of living for all Ohioans.

Ohio Business Roundtable, Inc.
Michael G. Morris, Chairman
Jerry Jurgensen, Vice Chairman
John F. Barrett, Immediate Past Chairman
Richard A. Stoff, President

41 South High Street Columbus, Ohio 43215 (614) 469-1044

Copyright © June 2008, all rights reserved. This is a reprint and not an original. The Ohio Business Roundtable grants permission to reprint this publication provided (1) this disclaimer is prominently displayed on the back cover of all reproductions; and (2) the original content is not modified.

Vorys, Sater, Seymour and Pease – Russell M. Gertmenian Western & Southern Financial Group – John F. Barrett*